EPPO Training Workshop



on ISO Standard 17025 (2017) and PM 7/98 (4)

On-line event, 2020-12-14/15

Wrap up of activity 1: Laboratories and equipment

During the session, participants had to identify the risks related to the facilities, equipment, and activities. They had to rate on a scale from 1 to 5:

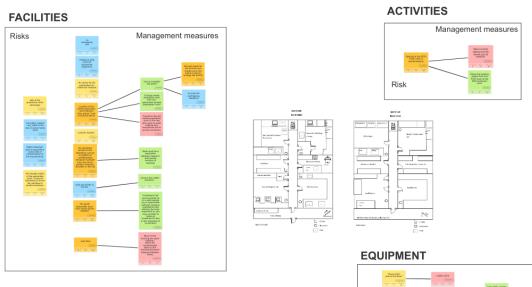
- 1) <u>the severity</u>, which would depend on the category (facilities, equipment or activities). For instance, for the facilities it was suggested:
 - a. 1- very low = no impact on the testing activities
 - b. 2- low = low impact in the testing activities (*ie*, a delay <2 days in the final results)
 - c. 3- medium = some changes in the work environment provoking ambiguous results (i.e. contamination in the blanks)
 - d. 4- high = severe changes in the laboratory work environment leading to false results
 - e. 5- very high = severe changes in the whole laboratory work environment and external environment leading contaminations of the crops in the vicinity of the laboratory and economic impact
- 2) <u>the likelihood (frequency</u>)
 - a. 1- very low 1 time per year
 - b. 2- low- 1 time every 6 months
 - c. 3- medium 1 time per month
 - d. 4- high 1 time per week
 - e. 5- very high everyday

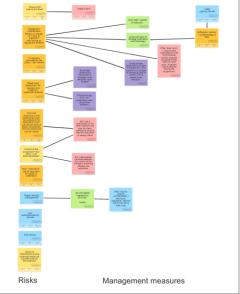
With the attribute values, the participants were able to rate the different risks identified. To raise the participants for the awareness on risk-based thinking, they had to choose the risks they wanted to manage. Risks rated as equal or above 20, were considered and participants had to identify management measures.

The risks and management measures identified in this activity are listed in the wrap up document (see below). In some situations, the management measures led to the decrease of the risk rating but the laboratory ran into new risks which had to be again evaluated. In other situations, the management measures completely removed the risk. During the discussions on the less severe risks, some solutions were identified before the risk analysis step. Comparing the values attributed to severity and likelihood, highlighted the need to involve as many collaborators as possible to achieve a consensus. Risk identification, evaluation and treatment depend very much on personal perception, the objectives of the laboratory, scope of activity, and others factors. It was noted that it is important to be proactive and anticipate new risks.

The Klaxoon tool was used to share ideas. Below is the summary of all the risks and management measures identified by the two groups that participate to this activity

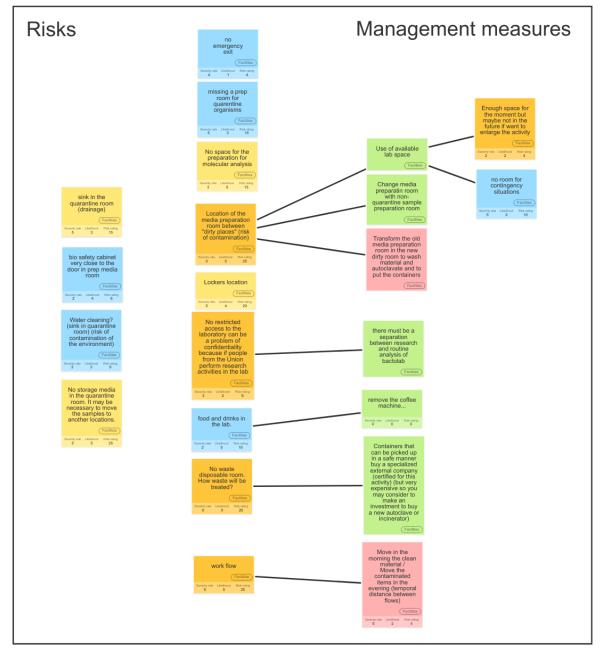
Risks identified by the first group are in yellow. Risks identified by the second group are in blue. Risks identified by the two groups are in orange. Management measures identified by the first group are in red. Management measures identified by the second group are in green. Management measures identified by the two groups are in violet.





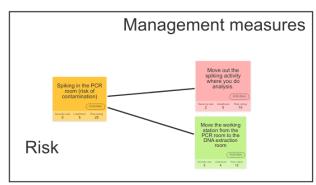
klaxoon

FACILITIES

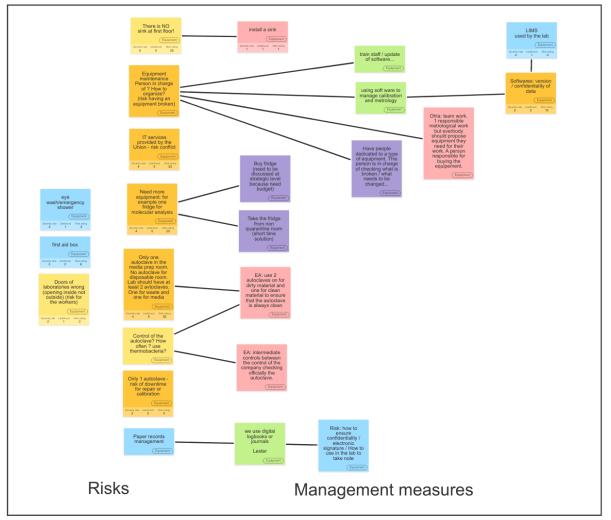


klaxoon

ACTIVITIES



EQUIPMENT



klaxoon

The following table can be used to identify risks and management measures in word or excel.

Facilities	Risk	Severity	Likeli-	Risk	Control to be in place	Severity	Likeli-	Risk
		rate	hood	rating		rate	hood	rating
Access (shared	Lab facility will be used by the national Union	4	3	12	Lab facilities only for	4	1	4
facility –	of potato seeds growers research activities				testing. Restricted			
impartiality)					access.			
Toilets	Lab persons go out the lab without removing	5	1	5				
	lab coat and shoes: no consideration for							
	environmental contaminations							
Lockers	Contaminated lab coats and shoes exposed	5	4	20				
	in the main corridor; potential for							
	environmental contamination							
Drainage	Environmental contaminations due to un-	5	5	25				
	available decontamination of sewage from							
	the quarantine rooms							
Waste	Lab environmental contamination because	5	5	25				
disposal	waste decontamination is performed in the							
	available autoclave that is in the media							
	preparation room							
Distribution of	Lab environmental contamination: media							
rooms/activiti	preparation close to quarantine room							
es								

Same tables can be done for the equipment and activities.